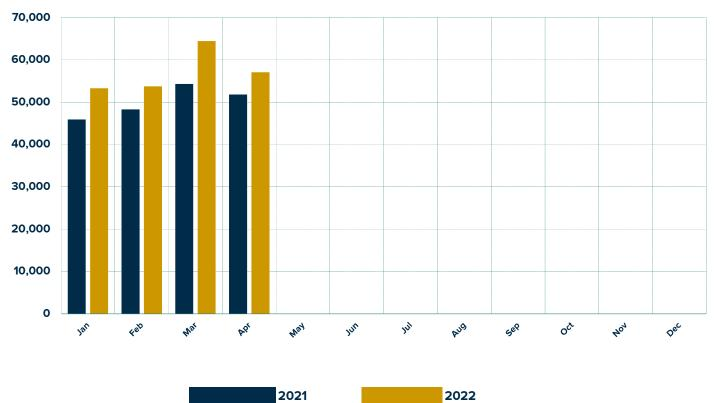
April 2022 RV Wholesale Shipment Summary

	Change			Change		
	APR	APR	Over	YTD	YTD	Year
	2021	2022	Last Year	2021	2022	To Date
Towables						
Travel Trailers (ALL)	36,109	40,435	12.0%	140,603	162,688	15.7%
Travel Trailers - Fifth Wheel	9,597	10,515	9.6%	36,283	40,418	11.4%
Folding Camping Trailers	648	756	16.7%	2,716	2,993	10.2%
Truck Campers	406	445	9.6%	1,357	1,739	28.2%
All Towable RVs	46,760	52,151	11.5%	180,959	207,838	14.9%
Motorhomes						
Conventional (Type A)	1,384	1,442	4.2%	5,298	5,506	3.9%
Van Campers (Type B)	1,067	1,443	35.2%	4,133	6,010	45.4%
Mini (Type C)	2,602	2,007	-22.9%	9,930	9,155	-7.8%
All Motorhomes	5,053	4,892	-3.2%	19,361	20,671	6.8%
Total RV Shipments	51,813	57,043	10.1%	200,320	228,509	14.1%

Total Shipments Monthly vs. Last Year

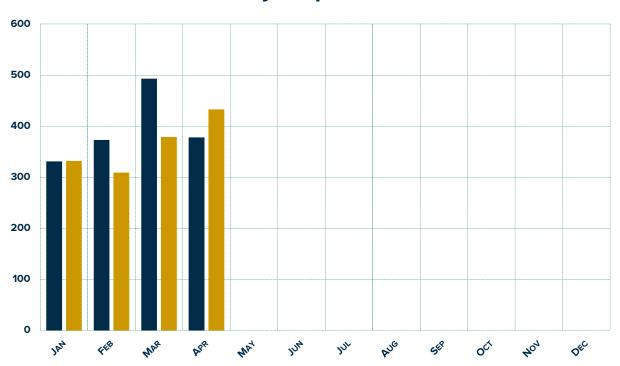


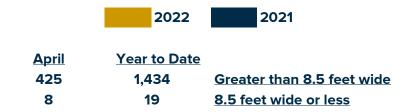


April 2022 PMRV Wholesale Shipment Summary

	Change			Change		
	April	April	Over	Cum.	Cum.	Year
	2021	2022	Last Year	2021	2022	To Date
Park Model RVs	378	433	14.6%	1,575	1,453	-7.7%

Total Monthly Shipments vs. Last Year





^{*} Year to date numbers can differ from reported numbers.



^{**} Canadian shipments removed from monthly and year-to-date totals

April 2022 PMRV Destination Summary

Total Units = 433

Pacific	68	14.81%
Alaska	0	0.00%
California	47	10.24%
Hawaii	0	0.00%
Oregon	1	0.22%
Washington	20	4.36%

Mountain	109	23.75%
Arizona	71	15.47%
Colorado	6	1.31%
Idaho	8	1.74%
Montana	0	0.00%
Nevada	0	0.00%
New Mexico	4	0.87%
Utah	20	4.36%
Wyoming	0	0.00%

W. No. Central	22	4.79%
Iowa	1	0.22%
Kansas	0	0.00%
Minnesota	21	4.58%
Missouri	0	0.00%
Nebraska	0	0.00%
No. Dakota	0	0.00%
So. Dakota	0	0.00%

W. So. Central	81	17.65%
Arkansas	4	0.87%
Louisiana	0	0.00%
Oklahoma	0	0.00%
Texas	77	16.78%

E. No. Central	44	9.59%
Illinois	1	0.22%
Indiana	4	0.87%
Michigan	4	0.87%
Ohio	11	2.40%
Wisconsin	24	5.23%

E. So. Central	0	0.00%
Alabama	0	0.00%
Kentucky	0	0.00%
Mississippi	0	0.00%
Tennessee	0	0.00%

Outside US	26	5.66%
Asia	0	0.00%
Canada	26	5.66%
Europe	0	0.00%
Other	0	0.00%

South Atlantic	40	8.71 %
Delaware	1	0.22%
Florida	5	1.09%
Georgia	1	0.22%
Maryland	0	0.00%
No. Carolina	4	0.87%
So. Carolina	9	1.96%
Virginia	20	4.36%
West Virginia	0	0.00%

Mid Atlantic	19	4.14%
New Jersey	6	1.31%
New York	8	1.74%
Pennsylvania	5	1.09%

New England	50	10.89%
Connecticut	0	0.00%
Maine	19	4.14%
Massachusetts	0	0.00%
New Hampshire	31	6.75%
Rhode Island	0	0.00%
Vermont	0	0.00%



^{*} Destination Totals might not match shipment totals